The Annual Quality Assurance Report (AQAR) of the IQAC

All NAAC accredited institutions will submit an annual self-reviewed progress report to NAAC, through its IQAC. The report is to detail the tangible results achieved in key areas, specifically identified by the institutional IQAC at the beginning of the academic year. The AQAR will detail the results of the perspective plan worked out by the IQAC. (*Note: The AQAR period would be the Academic Year. For example, July 1, 2012 to June 30, 2013*)

AQAR for the year (for example 2013-14) 2014-15 1. Details of the Institution Lalit Narayan Mithila University 1.1 Name of the Institution 1.2 Address Line 1 Kameshwaranagar Darbhanga Address Line 2 Darbhanga City/Town Bihar State Pin Code 846004 registrar@Inmu.ac.in Institution e-mail address 06272 - 222428 Contact Nos. Professor Saket Kushwaha Name of the Head of the Institution: Tel. No. with STD Code: 06272 - 222463

Mobile:	09554863462
Name of the IQAC Co-ordinator:	Dr. K.K. Sahu
Mobile:	09431281324
IQAC e-mail address:	do@lnmu.ac.in
1.3 NAAC Track ID (For ex. MHCO	<i>GN 18879)</i> N.A.
OR	
1.4 NAAC Executive Committee No. (For Example EC/32/A&A/143 da This EC no. is available in the rig of your institution's Accreditation	ht corner- bottom

1.5 Website address:

www.lnmu.ac.in

Web-link of the AQAR:

https://lnmu.ac.in/naac.php

For ex. http://www.ladykeanecollege.edu.in/AQAR2012-13.doc

1.6 Accreditation Details

Sl. No.	Cycle	Grade	CGPA	Year of Accreditation	Validity Period
1	1 st Cycle	В	-	2005	2010
2	2 nd Cycle	В	2.46	2015	2020
3	3 rd Cycle				
4	4 th Cycle				

1.7 Date of Establishment of IQAC :

DD/MM/YYYY

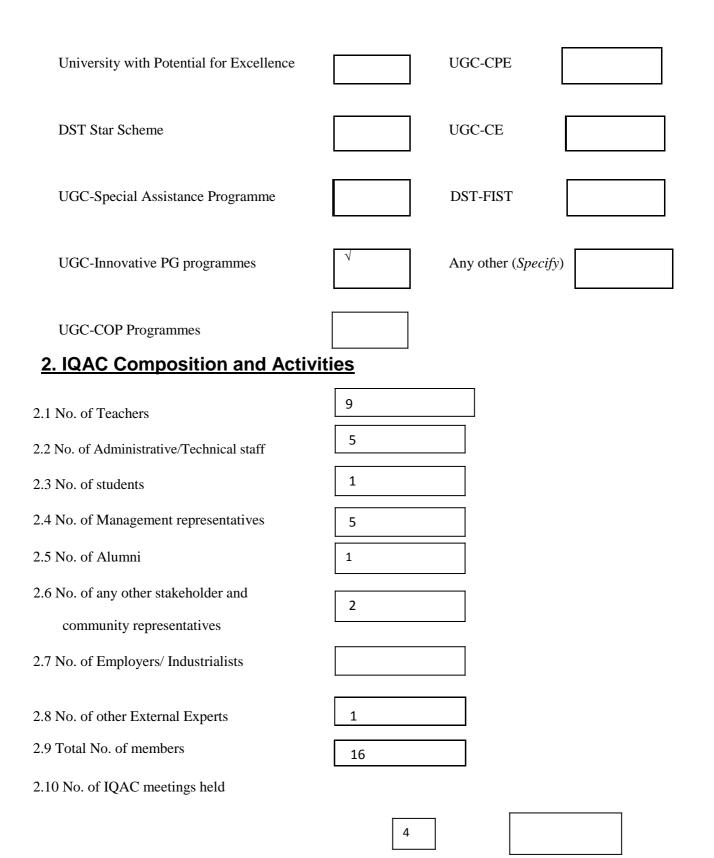
08-04-2006

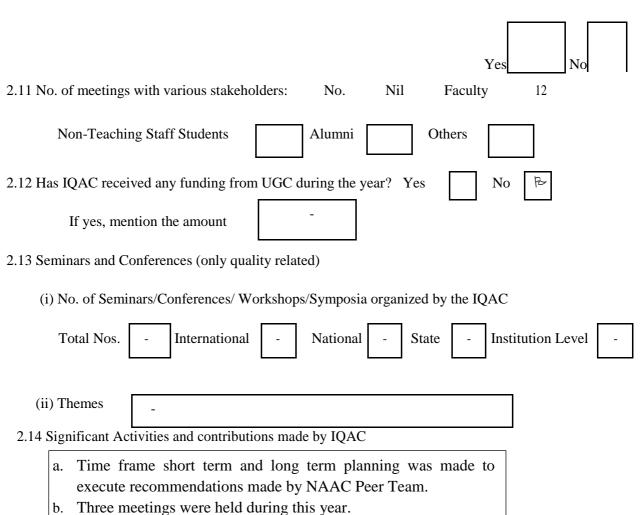
1.8 Details of the previous year's AQAR submitted to NAAC after the latest Assessment and Accreditation by NAAC ((for example AQAR 2010-11submitted to NAAC on 12-10-2011)

This is being the first AQAR of L.N. Mithila University after Assessment of 2nd Cycle

1.9 Institutional Status	
University St	tate $$ Central \square Deemed \square Private \square
Affiliated College Y	es No $$
Constituent College Y	es No √
Autonomous college of UGC Y	es No $$
Regulatory Agency approved Institut	ion Yes No \checkmark
(eg. AICTE, BCI, MCI, PCI, NCI)	
Type of Institution Co-education	√ Men Women
Urban	▼ Rural Tribal
Financial Status Grant-in-aid	UGC 2(f) $$ UGC 12B $$
Grant-in-aid +	Self Financing 📝 Totally Self-financing
1.10 Type of Faculty/Programme	
Arts \checkmark Science \checkmark	Commerce 🗸 Law 🗸 PEI (Phys Edu)
TEI (Edu) Engineering	\checkmark Health Science \checkmark Management \checkmark
Others (Specify) .	
1.11 Name of the Affiliating University	(for the Colleges) N.A.
1.12 Special status conferred by Central	State Government UGC/CSIR/DST/DBT/ICMR etc

Autonomy by State/Central Govt. / University





c. Works started as per planning

2.15 Plan of Action by IQAC/Outcome

The plan of action chalked out by the IQAC in the beginning of the year towards

quality enhancement and the outcome achieved by the end of the year *

Plan of Action	Achievements
As per recommendations of NAAC Peer Team and	1. DPR to construct separate
other emergent issues following short term and long	buildings for Psychology &
term plan of action was prepared:	Geography was sent to RUSA.
a. Improve Teaching- Learning Process	2. To make teaching-learning
b. Use of ICT	interactive, co-curricular and
c. Computerisation of Admission and	extra-curricular activities were
Examination	included in the departmental
d. Updation of Library and extension of	routine.
working hours	3. Steps were taken to make
e. Strengthen Placement Cell	projector, screen and computer
f. NET Coaching	operative.
g. Coaching for competitive Examinations	4. DPR of online admission at the
h. Hostels were provided modern amenities	UG and the P.G. level was
i. Clean and Green campus initiatives were	prepared.
taken involving NSS	5. Steps were taken to streamline
j. Steps were taken to update syllabus till	the NET and other coaching.
CBCS system proposal considered by the	6. University departments and
Raj Bhawan	colleges started making
k. Departments were directed to evolve some	proposals to start some job-
more Job oriented courses feasible here.	oriented courses.

2.16 Whether the AQAR was placed in statutory body		
Management Syndicate Provide the details of the action taken	Any other body	

Part – B

Criterion – I

1. Curricular Aspects

Level of the Programme	Number of existing Programmes	Number of programmes added during the year	Number of self-financing programmes	Number of value added / Career Oriented programmes
PhD	22	0	Nil	1
D.Lit.	22	0	Nil	Nil
PG	22	0	Nil	1
UG	1	0	Nil	1
PG Diploma	1	0	Nil	
Advanced Diploma				
Diploma				
Certificate	4	4	4	3
Others	1		1	Nil
Total	72			
Interdisciplinary				
Innovative				

1.1 Details about Academic Programmes

1.2 (i) Flexibility of the Curriculum: CBCS/Core/Elective option / Open options (ii) Pattern of programmes:

	Pattern	Number of programmes	
	Semester	26	
	Trimester		
	Annual	4	
1.3 Feedback from stakeholders* (On all aspects)	Alumni Parer	nts Employers Students	
Mode of feedback :	Online Manua	al Co-operating schools (for PEI)	

*Please provide an analysis of the feedback in the Annexure

1.4 Whether there is any revision/update of regulation or syllabi, if yes, mention their salient aspects.

P G Syllabi updated

1.5 Any new Department/Centre introduced during the year. If yes, give details.

Under process to establish a Centre of Advance Research in Nanoscience.

Criterion – II

2. Teaching, Learning and Evaluation

2.1 Total No. of permanent faculty

Total	Asst. Professors	Associate Professors	Professors	Others
78	4	33	41	0

7

0

24

48

7

2.2 No. of permanent faculty with Ph.D.

2.3 No. of Faculty Positions Recruited (R) and Vacant (V) during the year

Asst. Profes	sors	Associa Professo		Profes	sors	Others		Total	
R	V	R	V	R	V	R	V	R	V
0	6		3		3	-	-		

2.4 No. of Guest and Visiting faculty and Temporary faculty

2.5 Faculty participation in conferences and symposia:

No. of Faculty	International level	National level	State level
Attended	8	36	24
Presented papers	8	35	24
Resource Persons	4	6	12

2.6 Innovative processes adopted by the institution in Teaching and Learning:

ICT was made functional in phased manner. Offline feedback from students were taken Curriculum planning for whole year was prepared at the start of new academic session

2.7 Total No. of actual teaching days during this academic year

225 days

- 2.8 Examination/ Evaluation Reforms initiated by the Institution (for example: Open Book Examination, Bar Coding, Double Valuation, Photocopy, Online Multiple Choice Questions)
 - OMR introduced in the P.G. admission test.
 - Introduction of Bar coding in the answer sheet.
 - Provision of online result sheet and mark sheet
 - Provision of Barcoding in the answer sheet
- 2.9 No. of faculty members involved in curriculum restructuring/revision/syllabus development

as member of Board of Study/Faculty/Curriculum Development workshop

2.10 Average percentage of attendance of students: 75%

of attendance of students:	13%

24

2.11 Course/Programme wise

distribution of	f pass percentage :	
-----------------	---------------------	--

Title of the	Total no. of	Division				
Programme	Students appeared	Distinction %	I%	II %	III %	Pass %
PG	785	4	58	20	Nil	82
Ph.D.	43					100
Certificate	36					
D. Lit.	01					

2.12 How does IQAC Contribute/Monitor/Evaluate the Teaching & Learning processes :

IQAC invites Controller of Examination, DSW etc. its meeting. They are requested to apprise with process and difficulty is being they faced. IQAC suggest and apprised them with the decision made by IQAC about reformation in admission and examination to be implement at their end.

2.13 Initiatives undertaken towards faculty development

Faculty / Staff Development Programmes	Number of faculty benefitted
Refresher courses	-
UGC – Faculty Improvement Programme	-
HRD programmes	-
Orientation programmes	-
Faculty exchange programme	3
Staff training conducted by the university	88 Staff got training on CBCS Courses in UG
Staff training conducted by other institutions	6
Summer / Winter schools, Workshops, etc.	2
Others	-

2.14 Details of Administrative and Technical staff

Category	Number of Permanent Employees	Number of Vacant Positions	Number of permanent positions filled during the Year	Number of positions filled temporarily
Administrative Staff	37	7	5	8
Technical Staff	11	-	-	-

Criterion – III

3. Research, Consultancy and Extension

3.1 Initiatives of the IQAC in Sensitizing/Promoting Research Climate in the institution

36 Seminars organised by all departments 2 International Seminars

3.2 Details regarding major projects

	Completed	Ongoing	Sanctioned	Submitted
Number		One		One
Outlay in Rs. Lakhs		8.78		

3.3 Details regarding minor projects

	Completed	Ongoing	Sanctioned	Submitted
Number		One		
Outlay in Rs. Lakhs		0.62		

3.4 Details on research publications

	International	National	Others
Peer Review Journals	5	30	0
Non-Peer Review Journals	0	10	8
e-Journals	0	0	0
Conference proceedings	0	0	4

3.5 Details on Impact factor of publications:

Range 1-3 Average 1.3 h-index - Nos. in SCOPUS

3.6 Research funds sanctioned and received from various funding agencies, industry and other organisations

Nature of the Project	Duration Year	Name of the funding Agency	Total grant sanctioned	Received
Major projects	2012	UGC	8,78,300	8,78,300
Minor Projects				
Interdisciplinary Projects				
Industry sponsored				
Projects sponsored by the University/ College				
Students research projects (other than compulsory by the University)				
Total				

3.7 No. of books published i)	With ISBN No.	5	Chapters in E	dited Bo	poks 10		
ii) Without ISBN No. 0 3.8 No. of University Departments receiving funds from							
UG DP	C-SAP	CAS		T-FIST T Scher	ne/funds		
3.9 For colleges Autonomy CPE DBT Star Scheme Nil INSPIRE CE Any Other (specify)							
3.10 Revenue generated through consultancy Nil							
3.11 No. of conferences	Level	International	National	State	University	College	
organized by the Institution	Number Sponsoring agencies	1 -UGC -Sulabh International Npl.	5 UGC -EGCe, Kolkata Sangeet Natya Academy, Malor, New Delhi	3	6	-	
3.12 No. of faculty served as ex	perts, chairperso	ons or resource	persons 3	35			
3.13 No. of collaborations	Internati	onal 01 N	lational 5		Any other	0	
3.14 No. of linkages created du	ring this year	09					
3.15 Total budget for research	or current year in	n lakhs :					
From Funding agency UGC From Management of University/College 1 Lakh							
	C From	i management (or enricerory,	U	1 LdKII		

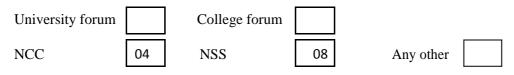
3.16 No. of patents received this year

Type of Patent		Number
National	Applied	
	Granted	
International	Applied	
	Granted	
Commercialised	Applied	
	Granted	

3.17 No. of research awards/ recognitions received by faculty and research fellows Of the institute in the year

	Total	International	National	State	University	Dist	College]	
	12	01	4	0	7	-	-		
wł and 3.19N	no are P student	culty from the In h. D. Guides is registered und h.D. awarded by	der them			[67		
3.20N	o. of Re	esearch scholars	receiving	the Fell	owships (New	wly en	colled $+ ex$	isting ones)	
	J	IRF 23	SRF	4	Project Fel	llows	1	Any other	5
3.21 N	o. of stu	idents Participa	ted in NSS	events:					
					Universit	y level	450	State level	20
					National 1	level	11	International level	0
3.22 N	o. of stu	idents participa	ted in NCC	C events	:				
					Universit	ty leve	1	State level	
					National	level		International level	
3.23 N	o. of Av	wards won in N	SS:						
					Universit	y level	64	State level	
					National 1	level		International level	
3.24 N	o. of Av	wards won in N	CC:						
					Universit	y level		State level	
					National	level		International level	

3.25 No. of Extension activities organized



3.26 Major Activities during the year in the sphere of extension activities and Institutional Social Responsibility

NSS organised Clean Campus Green Campus Initiative	
Department of Music organised several cultural	

Criterion – IV 4. Infrastructure and Learning Resources

4.1 Details of increase in infrastructure facilities:

Facilities	Existing	Newly created	Source of Fund	Total
Campus area	201 Area			
Class rooms	60			
Laboratories	30			
Seminar Halls	5			
No. of important equipments purchased $(\geq 1-0 \text{ lakh})$ during the current year.				
Value of the equipment purchased during the year (Rs. in Lakhs)				
Others				

4.2 Computerization of administration and library

50% Completed

4.3 Library services:

	Existing		Newly added		Total	
	No.	Value	No.	Value	No.	Value
Text Books	13793					
Reference Books	10000					
e-Books						
Journals	14660					
e-Journals						
Digital Database						
CD & Video						
Others (specify)						

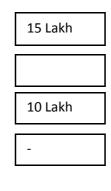
4.4 Technology up gradation (overall)

	Total Computers	Computer Labs	Internet	Browsing Centres	Computer Centres	Office	Depart- ments	Others
Existing	>550	3	<150	-	-	<30	300	-
Added	15 Approx							
Total	515		<150	-	-	<30		

- 4.5 Computer, Internet access, training to teachers and students and any other programme for technology upgradation (Networking, e-Governance etc.)
 - Working on the proposal of having a Data Centre..
 - Teachers are encouraged to use ICT..

4.6 Amount spent on maintenance in lakhs :

- i) ICT
- ii) Campus Infrastructure and facilities
- iii) Equipments
- iv) Others



Total: 25 Lakh

Criterion – V 5. Student Support and Progression

5.1 Contribution of IQAC in enhancing awareness about Student Support Services

IQAC has taken initiative to include one student in the IQAC meeting.

IQAC promotes to strengthen Student Support Services.

5.2 Efforts made by the institution for tracking the progression

During HOD and Principal meeting, admission, classes, examination and results are reviewed. The mechanisms are evolved to ease out bottleneck.

 5.3 (a) Total Number of students
 UG
 PG
 Ph. D.
 Others

 (b) No. of students outside the state
 0
 0

(c) No. of international students

Men



%

No % Women

Last Year					Th	is Yea	r				
General	SC	ST	OBC	Physically Challenged	Total	General	SC	ST	OBC	Physically Challenged	Total
702	131	118	344	7	1302						

Demand ratio 1250:1100 Dropout % 1%

5.4 Details of student support mechanism for coaching for competitive examinations (If any)

Coaching for competitive examination and also for NET was started.

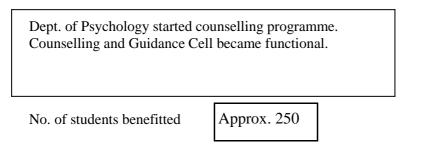
No. of students beneficiaries

Approx. 250 students

5.5 No. of students qualified in these examinations

	NET	10	SET/SLET	GATE	0	CAT	
17	IAS/IPS etc	0	State PSC	UPSC		Others	17

5.6 Details of student counselling and career guidance



5.7 Details of campus placement

	On campus				
Number of Organizations Visited	Number of Students Participated	Number of Students Placed	Number of Students Placed		
2	225	45			

5.8 Details of gender sensitization programmes

Gender Sensitisation Cell was reformed. Emphasis was made upon monitoring of gender discrimination in any form not occurred: be it related to students or to our employees.

5.9 Students Activities

5.9.1 No. of students participated in Sports, Games and other events

	State/ University level	248	National level	117	International level	1
	No. of students participat	ted in cul	tural events			
	State/ University level	60	National level	23	International level	0
5.9.2	No. of medals /awards w	on by stu	idents in Sports, (Games and	l other events	
Sports	: State/ University level		National level		International level	
Cultura	l: State/ University level		National level		International level	

5.10 Scholarships and Financial Support

	Number of students	Amount
Financial support from institution		
Financial support from government	Free education for all SC/ST & Girls	
Financial support from other sources	19 (UGC Fellow)	
Number of students who received International/ National recognitions		

5.11	Student organised / initiative	S			
Fairs	: State/ University level		National level	International level	
Exhib	ition: State/ University level		National level	International level	
5.12	No. of social initiatives unde	rtaken by	the students		
5.13 N	Aajor grievances of students (if any) ree	dressed:	 	

Criterion – VI

6. Governance, Leadership and Management

6.1 State the Vision and Mission of the institution

Mission : Updation of curriculum More Job Oriented Course Focus on Add on courses. **Vision :** Focus on Quality Education and Employability

6.2 Does the Institution has a management Information System

Under Proposal

- 6.3 Quality improvement strategies adopted by the institution for each of the following:
 - 6.3.1 Curriculum Development

Proposal on Add on courses like Women Studies, Mithila Folk Music, and Sikki Art is executing

6.3.2 Teaching and Learning

Emphasis on Use of ICT Adhering to Academic Calendar Database preparation of student profile started

6.3.3 Examination and Evaluation

Bar coding in answer sheet Online result publication introduced Computerised result

6.3.4 Research and Development

Proposal of Nano Science received.

6.3.5 Library, ICT and physical infrastructure / instrumentation

Purchase process started from RUSA fund

6.3.6 Human Resource Management

Computer installed in the office. Data is preparing and stored for future reference

6.3.7 Faculty and Staff recruitment

It is not under purview of the University. Meantime, employees are hired from outsource agency

6.3.8 Industry Interaction / Collaboration

To strengthened collaboration with RICE University, USA with Nanotechnology research exchange programme

6.3.9 Admission of Students

On line Admission in UG and PG

6.4 Welfare schemes for	Teaching	
	Non teaching	
	Students	
6.5 Total corpus fund generated		

6.6 Whether annual financial audit has been done Yes

6.7 Whether Academic and Administrative Audit (AAA) has been done?

Audit Type	Ext	ternal	Inter	rnal
	Yes/No Agency		Yes/No	Authority
Academic	Ν		Ν	
Administrative	Ν		Ν	

No

No

6.8 Does the University/ Autonomous College declares results within 30 days?

For UG Programmes	Yes		No	\checkmark
For PG Programmes	Yes	\checkmark	No	

6.9 What efforts are made by the University/ Autonomous College for Examination Reforms?

- Automation in admission started
- Online Result publication started
- Provision of photocopy of examined answer book to the students is in practice

6.10 What efforts are made by the University to promote autonomy in the affiliated/constituent colleges?

Status of Autonomy is given by State Govt. and the UGC. This is not under the jurisdiction of the University. In spite of that University is in favour of autonomy be given to the colleges. Certain autonomy has been given to the Colleges for their academic and infrastructural development by the University.

6.11 Activities and support from the Alumni Association

The Alumni Association has already been established. Efforts are made to get intellectual, financial and other support for enrichment of the university.

6.12 Activities and support from the Parent – Teacher Association

At the departmental level, parents are invited and seek their advice for academic betterment. They are always welcomed by our faculty members with due regards

6.13 Development programmes for support staff

Non-teaching staffs, as the backbone of our system, are given training whenever new rules and regulations have to be implemented. Recently, staffs working in the finance section have been sent Local IT office to

6.14 Initiatives taken by the institution to make the campus eco-friendly

NSS with the help of the Department of Forest successfully started afforestation drive. The greenery of the entire is a step toward this drive. Several programmes by the NSS during this year has organised to aware local citizens also.

Criterion – VII

7. Innovations and Best Practices

7.1 Innovations introduced during this academic year which have created a positive impact on the functioning of the institution. Give details.

Solid waste management and water harvesting are two such areas where university has taken special initiatives. It has not only make this campus clean, but the water level of the campus has been rises up. Now University campus has become a tourist spot. School students are coming in the campus for their trip. As a result, attraction to be admitted in this campus has remarkably been increased.

7.2 Provide the Action Taken Report (ATR) based on the plan of action decided upon at the beginning of the year

Promotion of Research Culture and ICT enabled teaching were the main focus on teaching-learning aspect and Research aspects. On co-curricular activities, Sports and cultural programme has been given the priority. At the end of session, almost all departments organised seminar, workshop and conferences to sensitize our scholars and PG students. The ICT became functional. The number of participants in sports activities particularly in our colleges remarkably increased. Youth festival at college levels and thereafter at the university level successfully organised.

7.3 Give two Best Practices of the institution (please see the format in the NAAC Self-study Manuals)

Two best practices Add on Course like Spoken Tutorials Tobacco free/Polythene free campus

7.4 Contribution to environmental awareness / protection

One park with all amenities for children and adult nearby Manokamna Temple has been constructed. One more park is under construction. Beautification of Ponds

7.5 Whether environmental audit was conducted?

Yes	No	\checkmark
-----	----	--------------

7.6 Any other relevant information the institution wishes to add. (for example SWOT Analysis)

After NAAC accreditation in the 2nd cycle, various IQAC meeting were held and in accordance to that activities of the university are going on.

8. Plans of institution for next year

- 1. Improve teaching-learning process through use of ICT
- 2. Computerization of examination and administration at university level
- 3. Enhance library timings for effective use and addition of latest books and journal
- 4. Improve lab and research facilities in some departments
- 5. Adequate and spacious class rooms to be made available to all social science and humanities departments

Name_Shishi Kumas Verna

Name PROF. S.K. SINGH

Signature of the Coordinator, 19AC

Se

Signature of the Chairperson, IQAC

Annexure I

Abbreviations:

CAS		Career Advanced Scheme
CAT	-	Common Admission Test
CBCS		Choice Based Credit System
CE		Centre for Excellence
COP		Career Oriented Programme
CPE	•	College with Potential for Excellence
DPE	-	Department with Potential for Excellence
GATE	-	Graduate Aptitude Test
NET	•	National Eligibility Test
PEI	220	Physical Education Institution
SAP	120	Special Assistance Programme
SF	120	Self Financing
SLET	-	State Level Eligibility Test
TEI	-	Teacher Education Institution
UPE	12-1	University with Potential Excellence
UPSC	<u>199</u> 75	Union Public Service Commission
